Developing D/deaf, deafened and hard of hearing audiences in Wales.

* A toolkit for venues and theatre companies





Welcome

BOTH OPEN HANDS WITH PALMS
FACING SIGNER BEND AT KNUCKLES
IN SHORT REPEATED MOVEMENTS.

Contents

3	Introduction
4	Deaf culture
5	Stats
6	Getting the language right
7	Planning and budgeting
8	Making what you do accessible
10	Choosing a service that works
11	Welcoming your audience
14	Engaging your local area
15	Working with your venue and your community
16	Top Tips (Marketing and communications)
18	Making your show the story
19	Getting press coverage
20	Using the correct logos
21	Making your venue and your performance memorable
22	Finding inspiration
23	Checklist
24	Useful contacts

Please note:

For the purposes of this publication, the word 'deaf' is used as a general term to cover all types of deafness and hearing-loss.

Quotes and stats used throughout this toolkit were gathered during our research.

Hello

WAVE HAND NEAR SIDE OF HEAD.



Introduction

This is a toolkit to help theatre companies and venues become more accessible for deaf audiences. We've spent time talking to deaf people across Wales in person and via questionnaires, as well as learning from our shared experience. We've added this to feedback from key organisations to deliver a user-friendly toolkit.

We've tried to be as comprehensive as possible in our guidance, whilst being mindful that you all face your own financial, time and people-power challenges. We understand that this is a work in progress and appreciate any effort to address accessibility is a step in the right direction.

The most important thing to consider is opening dialogue with your existing and potential deaf audiences. This toolkit will help you do that.



I'm starting to feel disheartened at the lack of thought put into accessibility.

Deaf Culture

BSL (British Sign Language) is an official language in the UK. Some use it as their first language and are proud to be a linguistic minority.

As with any culture, the Deaf community has its own collective mindset of customs and beliefs, passed from generation to generation. It's a system of understandings and behaviours, shared commonalities of language and understanding of obstacles in daily life. Deaf people often feel a strong bond to one another and share a sense of cooperation and collaboration.

Guide to the types of hearing loss

- > Hard-of-hearing people who are losing their hearing over time
- > Partially deaf people who may use hearing aids, lip-read or use signlanguage
- > Profoundly deaf people may also use hearing aids, lip-read or sign
- > Deafened people; those who have lost all or most of their hearing as adults and may not sign
- > Deaf people who use British Sign Language as a first language
- > People with cochlear implants (for people who find hearing aids aren't powerful enough)
- > People affected by tinnitus
- Deaf people who might also be wheelchair users, have a visual impairment like Usher Syndrome or have a range of additional impairments

Stats

In the UK

- > Over 11 million people (1 in 6) have a form of hearing loss
- > Of these, 900,000 are severely or profoundly deaf
- > 70,000 use BSL as their first or preferred language

In Wales

- > 575,000 have a form of hearing loss
- > 50,000 are severely or profoundly deaf
- > 4,000 use BSL as their first or preferred language
- > 20,000 are deaf-blind
- > 110,000 are deaf with significant sight loss

At least 70% of hearing aid wearers would choose one business over another if it had deaf aware staff. Failing to meet the needs of deaf people means waving goodbye to an enormous market.

(Statistics from Action on Hearing Loss)



Deaf

INDEX AND MIDDLE FINGERS EXTENDED TOUCH EAR

Hard of Hearing

TURN TOP HAND OVER SO THE THUMB IS ON THE RIGHT (PALMS FACING EACH OTHER)

Deafened

HAND NEXT TO EAR, SLOWLY CLOSE FINGERS ONTO THUMB

Getting the language right

Terminology is important. Deaf people often have a preference on how they describe themselves.

Deaf or deaf?

It's important to remember the distinction between the physical condition of deafness and Deaf communities, a cultural and linguistic minority.

Generally accepted terms:

- > D/deaf people
- > Hard of Hearing people
- > Deafened people
- Using deaf with a lowercase 'd' usually refers to the full, broad range of people with various levels of deafness
- Deaf with a capital 'D' usually refers to BSL users identifying as part of the community
- > British Sign Language User (BSL)
- BSL users and those who identify as part of the community
- > D/deaf person who uses speech
- > D/deaf person who doesn't use speech
- Caption user or attender of captioned performances are both positive terms that place emphasis on the services required, rather than level of hearing loss

Be aware:

- Avoid terms lumping people together like 'the' deaf or 'the' hard of hearing
- Deaf and dumb and deaf-mute are both insulting and offensive
- > Some deaf, deafened and hard of hearing people may not view themselves as disabled, so avoid this term or ask them how they define themselves
- Consider using the term 'D/deaf and disabled' when referring to wider access. Use the term British Sign Language or BSL interpreter and try to avoid the term 'Signer' when advising deaf people of accessible performances.

The Deaf community tends not to use 'hearing impaired' or 'hearing loss' although both terms are often used by older deaf people who have an acquired hearing loss. Some parents of deaf children may also use these terms and 'hearing impaired' as it is still widely used in the school system (e.g. Hearing Impaired Unit). This is an example of considering the terminology for the group or individual you're communicating with.

Planning and budgeting

A realistic plan is vital when applying for funding.

Many companies and venues think access is about the British Sign Language Interpreter but it goes way beyond that. Identify your audience, understand their access requirements and develop appropriate marketing strategies around that.

Interpreters and Captioners are in high demand so plan and book leaving plenty of time for them to read the script and produce the interpreting/captioning. Their reputation alone can often sell out a show so you need time to promote their involvement.

Budget

Before applying for any form of funding, you should plan into your timelines and budget for:

- Deaf Equality Training (suggested, but not required)
- > Costs of accessible performances
- > Appoint an accessibility lead
- Accessible marketing material ie. a subtitled digital flyer/video, information in easy-read and large print
- Someone to lead on all delivery of marketing and communications

Note: Talk to your communications support (Captioner/Palantypist/BSL Interpreter) in advance about their requirements as they will need plenty of time to read the script, watch a performance before they can actually produce the work. Last minute bookings are not advisable as you will not get the best out of their services and this will be obvious to the Audience who have paid to see an accessible performance and you will lose their trust in your organisation for future performances. You may need to budget for two coworkers if the performance is over two hours long.

Making what you do accessible

Decide which productions are you going to make accessible to deaf audiences? Be clear about your target audience, their access requirements and how this fits within your production.

Things to consider:

British Sign Language Interpreter
A BSL Interpreter translates spoken
English into BSL which may involve
"voicing over" BSL into English. A BSL
Interpreter may stand to the side or be
integrated into the production.

You should use a fully qualified BSL Interpreter with an established understanding of theatrical practice and process. They should be registered and qualified (RSLI) and can be checked on the NRCPD website (www.nrcpd. org.uk). In Wales, BSL Interpreters with theatre experience are few and far between, so it is imperative to book early.

You will need to budget and plan for preparation time for the BSL Interpreters to study the production and rehearse with the company. They will need to work closely with the director, lighting designer and production manager.

NOTE: BSL is a language in Britain that is different to other countries around the world. However some regional signs in the UK might slightly different. For example; a deaf person from south England may have difficulties communicating with a deaf person from Scotland.

Open Captioning - Captioning converts spoken word into visible text for deaf, deafened and hard of hearing people to enjoy live performances. Text is displayed on a 'cap on' unit (LED) situated on or next to the stage. As well as dialogue, captions also include names of characters speaking or singing and descriptions of sound effects and music. It's a service for anyone with difficulty hearing or understanding audible elements of a live arts event. Theatre captions are operated live, with a captioner triggering each line of text as it's spoken or sung. The captioner pre-formats the script into software, working with a recording of the show. They prepare by viewing several live performances to make sure the text displayed accurately matches what's being said by capturing the performers delivery and emotion. The preparation process can be as long as 60 to 80 hours of work.

Captioning relies on an audience with a relatively good reading ability as they need to watch the action on stage at the same time. This is a tricky skill for anyone, particularly if your preferred language is BSL.

Some hearing people have deaf family members who use captioning, so whole families can enjoy any production together. Graeae, Birds Of Paradise, Taking Flight theatre companies, and others, often use 'creative captioning'. This is integrated into the design of the production, rather than using captioning (CC) units independent of the set.

Closed Captioning – Closed captions are only seen by people with the right equipment, like hand-held screens. One advantage of CC is that it doesn't distract other audience members or interfere with stage aesthetics. Hand-held screens mean adjusting focus to and from the stage, which isn't always an appropriate solution.

Speech to Text Reporter (eg. palantype or stenography) – an STTR offers communication support for deaf, deafened and hard of hearing people who don't use sign language.

An STTR phonetically keys in what's being said and software converts it to written text. STTRs need access to power, a table and chair and a screen to display the text.

Hearing Induction Loops – These enable hearing-aid users to hear directly through an audio feed, cutting out background noise. In some venues the loop is built into the auditorium or hall but portable loops can be used in smaller spaces. A good hearing loop is invaluable, but needs regular maintenance and full staff training.

Infrared systems – This helps people with hearing loss hear more clearly by reducing the effect of background noise. An infrared system consists of a transmitter and a listening receiver. The sound is fed to the transmitter in the same way as a hearing loop system – either by microphone or a direct connection. The transmitter converts sound to infrared light which is transmitted to the receiver. These systems are widely available in public places and often used in private homes.

Script provision – Where there's no captioning or STTR, consider making a PDF of the script available in advance so it can be read on smartphones and tablets.



Art

TURN THE HAND OVER SO THE NAILS ARE FACING THE PERSON YOU'RE ADDRESSING - THUMB ON THE RIGHT

Choosing a service that works

This can be challenging as each service has pros and cons for audiences and they're not always interchangeable. A BSL User may not follow captioning and a deaf person who doesn't use BSL won't understand interpreted events. Your choice should be lead by the needs of your local audience, the type of production and your budget for providing accessible events. Ideally, you should offer a range of services with a choice of dates and times.

Theatre companies who incorporate a BSL Interpreter into the productions receive positive feedback from deaf audiences but time and budget constraints mean it won't always be possible.

The more you get to know your local deaf audience (and potential audience), the better you'll understand their needs and be able to programme suitable events.

Deaf individuals are well aware that hearing people don't always like captions. Some participants in our round-table discussions had been in situations where hearing people left or complained about captions. Under these circumstances the performance becomes an unpleasant experience that leaves many deaf people feeling very awkward. The way to avoid this is to communicate well with all audiences. Make hearing audiences aware the performance taking place will be accessible and explain what that means. This will more often than not avoid confusion and complaints.





Welcoming your audience

Finding your audience...

In order to create a mailing list, contact:

- Local Social Service Centres and ask them to share information about your performances to their service users and members
- > Deaf Societies and Clubs
- Deaf Schools and schools with Hearing Impaired Resource Base. There are currently no deaf schools in Wales but several with deaf pupils integrated into mainstream education. Your Local Education Authority can provide this information. British Deaf Association (BDA) holds a list of schools, libraries and hospitals and mailing lists of individuals
- Disability Arts Cymru. Disabilityled DAC is the lead organisation for disability and the arts in Wales. They have strong networks with deaf communities across Wales and help make those connections
- > Wales Council for deaf people mail out to their members
- Action on Hearing Loss Cymru have networks of volunteers active in their communities
- British Deaf Association (Wales).
 Centre for Sign, Sight and Sound (North Wales)

Promote and share:

 Deaf Social Media. There are many deaf Twitter users and deaf-focused Facebook groups

- > Disability Arts Cymru (DAC) website
- > Visual posters at Deaf Clubs
- Promote your access performance by sending out a BSL video clip, (up to a maximum of two minutes, the shorter the better) that includes details of the name of the performance, what it is about and a brief explanation of dates, venues and times. This helps deaf people to become aware of events/performances in their first or preferred language). Video clips often increases audience participation from deaf people. Don't forget to add on the captions too!
- Engage with Deaf community to find out what type of productions they are keen to see and how best to meet their needs. Engagement will enable your event/performance being talked about widely amongst the Deaf community.
- > Employing deaf people in your Arts organisation makes a huge difference.
- > Put on an event at the theatre bar or encourage the local Deaf Club to use it for their meetings

...encouraging them to come

Marketing materials:

- Write in clear and simple English
- Name the interpreter (for a BSL performance)
- > Use the BSL / CAP logos and make sure it's visibly clear!. Use the nationally recognised logos (see page 20 for reference).

- Include a simple and brief written synopsis
- Offer discounts: deaf people may be on a low wage or unemployed (or facing other barriers when visiting theatre)
- Offer a range of seating options so that a deaf person can choose where to sit
- Do outreach work including personal visits to Deaf Clubs and hard of hearing groups involving actors and appropriate support
- > Invite deaf groups and individuals right from the beginning of the production; for example, to rehearsals, theatre tours etc.

...making them want to stay

- > Provide good quality interpretation
- Ensure the front of house team is deaf friendly, with knowledge of BSL, good communication skills and preferably with deaf awareness training. It is imperative that Front of House have Deaf Awareness Training because they are the first point of call when dealing with deaf people. Also it is vital that information on access is given to the Front of House team such as where the captioning box and BSL interpreter is likely to be on the stage (integrated, positioned) and if using iPads for creative captioning, where and who to obtain this from before the performance starts.
- Use flashing lights as well as bells to indicate the start of the performance and the end of intervals

- Provide a written synopsis using deaf friendly language. A good example would be a pre-show or post-show talk with an interpreter
- Pay a member of the deaf community to be a liaison officer between the theatre and the deaf community. For example, they could be in attendance at BSL interpreted performances. Consider sharing the cost between other theatres in the region
- Do not change the date and time of the BSL / captioned performance after the publication of marketing literature
- Encourage the BSL interpreter/ Captioner/Planatypist to be available in the bar after the performance to meet deaf audiences
- It is important that there should be better placement for deaf audiences when relying on open captioning.
 We rely on facial expression and lip-reading as well as reading the captions.
- > Seating placement is important to think about as Deaf people usually prefer to be closer to the stage so that they can see the Actors facial expressions, body language and given an opportunity to lipread.
- Pre-interval drinks can be arranged before the performance
- Have a visual bar menu to make communication easier
- Finally... listen to feedback from deaf audiences and respond

Welcoming your audience

Putting on an accessible event Being a deaf-friendly venue/company

Learn

Your team may feel awkward, especially when faced with BSL users. Learning some simple BSL signs and BSL fingerspelling will go a long way to help. Pen and paper can be useful. Think about clear communication, lighting and background noises

Wait

Talk directly to deaf people – not to the person with them. There may be a time delay whilst the interpreter communicates with the deaf person.

Don't panic

If you can't understand what a deaf person is saying to you the first time, don't pretend you have understood. Ask politely for them to repeat the question until you both understand.

Be aware

Deaf people may not know you are speaking to them if you're not in their line of sight. Be aware of this if you shout a warning to someone and they don't respond. When talking to deaf people make sure that you stand where they can see your face clearly and keep your hands away from your mouth.

Adapt

To attract a deaf person's attention, wave your hand in their line of sight. Stand to one side and tap gently on their shoulder. Be aware of personal space and don't tap them from behind when catching up with them.

Thank You

FLAT HAND STARTS WITH
FINGERTIPS ON CHIN. HAND MOVES
DOWN AND AWAY FROM SIGNER.



Engaging your local area

Form stronger connections with deaf groups - they often feel theatre is not 'for them', or feel jaded by negative experiences. This could be down to poor customer service or technical delivery. Making connections with these groups is a good way to understand the specific needs and interests of many deaf people in your community. Groups such as British Deaf Association, Action On Hearing Loss, Wales Council for the Deaf and Deaf Clubs can provide a route for you to connect with these groups to ensure that these accessible deaf events are well attended and there is a way for the community to feel welcome and give feedback on any challenges.

A venue is about much more than the performance and great venues can become the heart and soul of a community. Venues should consider how deaf people experience theatre, which can so often be alienating.

A basic knowledge of BSL can make a huge difference, so take a look at this video for some key phrases. A little effort goes a long way!

WATCH THE YOUTUBE VIDEO ON THIS LINK... TINYURL.COM/Y97A4H6Q

Working with your venue and your community

What facilities does your venue have?

Does your venue have a hearing loop installed? If so, is it properly maintained? One person from the round table discussions gave up visiting her local theatre because the hearing loop simply did not work. A simple way to get around this issue is to schedule in weekly testing alongside fire testing.

Booking tickets

Consider an accessible or dedicated service for deaf patrons, preferably by email rather than phone. Team members should be trained and able to recommend the best positions for sitting for accessible performances and what access they provide, ideally this should be conveyed on the website. Team members should be on hand to help when deaf audience members are collecting tickets, have a basic knowledge of BSL and have had Deaf Equality Training. Consider enabling Hynt card members to book tickets online using the scheme.

Suitable performance times

Our survey demonstrated that the venues felt frustrated with how few deaf audiences attended accessible performances. Often not many deaf people were actually there! Many deaf people complained performance slots (often during the daytime) weren't suitable for their working life. While we recognise that evening performances are more lucrative, most deaf people work, so these times aren't always suitable. We often find older people prefer daytime performances as public transport is more accessible than the evening. However, theatres keen to commit to captioned/BSL performances simplest way of getting to know your are the same. They all have different communication styles, different access preferences It is also important to be mindful that there may be other accessible performances in your area with them.



Love

FLAT HANDS CROSS OVER ON LEFT SIDE OF CHEST.

Top Tips

Marketing and Communications (online and in print, for venues and for companies)

- > Work with your programmers to decide who to engage with
- Write an audience development plan (now you know the stats, this should clearly include deaf audiences)
- Review marketing campaigns and materials and include specific information for a deaf audience
- > Use the correct logos for all of the services you provide (induction loop, infrared systems, captioning, BSL interpreting) both in front of house areas within your venue and in marketing materials. Use the nationally recognised logos (reference on page 20). Don't be afraid to make them as big as possible!
- > Always use plain English
- Use visuals in marketing, including photographs, drawings and symbols
- Make sure the important information like date, time, location and price is clearly visible and at the start of any written copy

- Include subtitles with trailers. This can be done easily with YouTube but avoid using automatic phonetic subtitling as it can be inaccurate
- Consider creating a BSL introduction/video trailer with subtitles
- Make sure that all forthcoming creative captioning / captioned BSL performances (with an explanation of what captioning is) are included in mailing list covering letters with the season's brochure
- Ensure marketing materials (flyers, social media, posters, website, press listings) include details and explanations, including date/times of your captioned performances

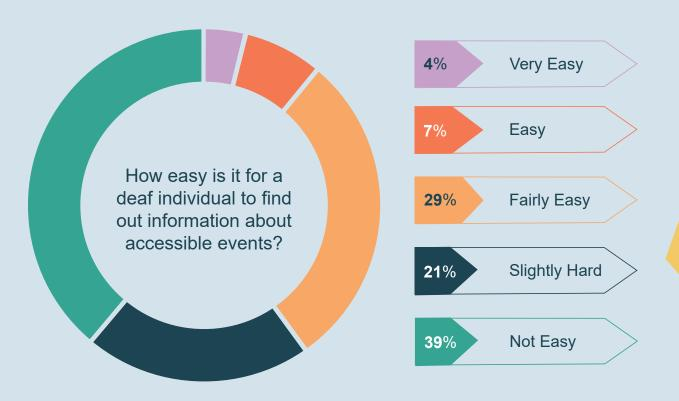


I never see any accessible performances advertised and often find out about accessible performances at the last minute.

- Simplify the story and pick out what is going to be interesting for a deaf audience. For example:
 - is there a BSL Interpreter/ captioning?
 - is it a visual performance exhibition, event?
 - is the content deaf focused?
 - are there music or songs?
 - is it particularly physical?
 - is the humour visual or physical?
 - is there a deaf actor/character, artist or musician involved?

- If you have the resources, consider creating a BSL introduction/video trailer with subtitles
- It is important to make sure your marketing accurately reflects the accessible service that you provide. For example; if your venue has a Hearing Loop facility then make this clear in your marketing

Bear in mind, many deaf people find written English inaccessible, either because it's their second language or they face other barriers to literacy. For example, British Sign Language users must learn a completely different grammatical structure when learning to read and write in what is essentially a foreign language.



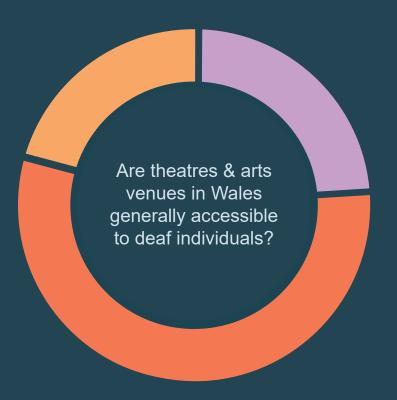
Making your show the story

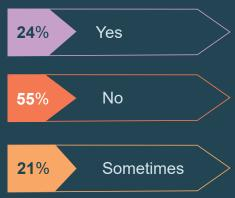
Having an accessible performance can create a buzz around your show. Making your venue more accessible can do the same.

The importance of storytelling is vital in any arts marketing.

Your communications strategy, personal stories, insights and behind the scenes information are incredibly engaging. You could have someone within your organisation make a video about why you thought it was important to make your venue more accessible to deaf audiences.

This makes great content and helps spread the word to deaf communities. Your theatre company can do blogs, vlogs and social media posts about the process of working with a BSL interpreter or use creative captioning.





Getting press coverage

Distribute to your local press list and have conversations with your journalist contacts about why this is important.

It can be quite difficult to get coverage about your accessible performance in the media, but it's a great way of raising general awareness if you can.

Tell a story

The journey of making your performance accessible can make interesting reading so make it part of your press releases. You could include:

- Are you about to launch something new, like using creative captioning or a closed captioning service or use a well known interpreter?
- Do you have a local celebrity/ recognisable face who could endorse the show or speak to the media?

- Have you received sponsorship from anyone, e.g a local business, for your accessible performances?
 Perhaps they could say why the sponsorship was important to them
- Do you have a local deaf, deafened or hard of hearing audience member willing to act as an Ambassador?
 Would they talk to the press about their experience of a BSL Interpreter or captioned performance and what it means to them? Build a list of people for use by the person who manages your press release
- If there's a deaf, deafened or hard of hearing actor in the show, or the production may relate to hearing loss in some way, see if they could get involved in a publicity photo shoot
- Hold an Information Day/Discover Theatre event for deaf people, local media, theatre personnel and perhaps the captioner. Enlist the support of the Artistic Director to show there's a commitment to access from everyone at the organisation

Using the correct logos



This logo should be used when there is full British Sign Language interpretation available



This simple logo is a quick, visual way to highlight the caption service. The more you use it the more people will become familiar with what it represents



This means that there is a loop system available. If you offer infra-red hearing enhancement headsets as well, include that information



This logo is an alternative to the standard Guide Dog logo and covers all assistance dogs e.g. hearing dogs for deaf people



Good

MAKE SHORT FORWARD
MOVEMENT USING CLOSED
HAND WITH THUMB UP

66

Untrained venue staff may appear rude and make you feel stupid

Making your venue and performance memorable



Most attenders of the round-table discussions agreed that they would travel for accessible productions

Wraparound events

Can you do a Q&A that is accessible and relevant to deaf audiences?

Breaking boundaries

Employ deaf people. You could put a call out in the community - through local papers, deaf groups and through social media to pro-actively employ deaf people. What a great story and celebration this would be!

Being brave

Can you hold a Deaf Awareness Day in collaboration with other organisations and with a company who are going to put on an accessible performance? This could include hearing audiences who could learn some BSL

Embracing change

Set up a dedicated area on your website for accessibility in your venue. Find and engage with a deaf ambassador within your community

Feedback from deaf audiences

Get feedback after an accessible performance. Share positive feedback and learn from any negative comments. Make and implement those changes

Finding Inspiration

Taking Flight. A Theatre Company based in Wales, working with physically disabled, sensory impaired and non disabled professional actors to create accessible theatre and Im projects. They also run workshops for actors and non actors to improve skills and confidence.

Graeae is a force for change in worldclass theatre, boldly placing D/deaf and disabled actors centre stage and challenging preconceptions. Graeae, led by Artistic Director, Jenny Sealey who is deaf and is committed to inclusive working practice for the artists and staff with whom they work, and an accessible theatrical experience for their audiences.

graeae.org

Birds Of Paradise Theatre was

Scotland's first touring theatre company employing disabled and non-disabled actors. Since then they have been led by a number of visionary leaders and in 2012 they became disability-led through the appointment of their current Artistic Director. boptheatre.co.uk

Kaite O'Reily - kaiteoreilly.com

Solar Bear - 🖵 solarbear.org.uk

Sherman Deaf Theatre Club -

shermantheatre.co.uk/deaf-theatre-club

DaDaFest - 🖵 dadafest.co.uk

Definitely Theatre -

deafinitelytheatre.co.uk

Caroline Parker -

implesite.com/carosparks

Ramesh Meyyappan -

rameshmeyyappan.com

Chisato Minamimura -

chisatominamimura.com

Deaf Man Dancing -

Sign Dance Collective International -

signdancecollectiveinternational.com

Disability Arts Cymru -

disabilityartscymru.co.uk

Fantastic

MOVE RIGHT HAND WITH THUMB UP DOWN TO LEFT HAND WHICH IS OPEN PALMED AND BACK UP AGAIN



Checklist

We know there's a lot to remember. You might even feel a little overwhelmed. So here's a ten-point checklist to remind you of the main points.

- Have you learnt the appropriate terminology? Get to grips with it and use it in all your communication with deaf audiences
- Have you thought about your audience needs and the impact on your budget?
- Have you decided which performances you're going to make accessible and why?
- How will you make your performance accessible? For example, captioned performance, BSL interpreters etc.
- Have you planned how you'll find your audiences? Start conversations with disability and deaf-led organisations, groups and individuals in your area

- Have you written up a marketing timeline? Check out our top tips in delivering an accessible marketing campaign
- Have you written and distributed a media release to share and celebrate your accessible performance?
- Have you used the appropriate access logos in your venue and your marketing materials (including your website)?
- Have you thought about how'll make your audience want to stay? Think about what staff training you'll need and making the venue as accessible as the performance (and vice versa)
- Make sure you stay in touch by developing a deaf mailing list

Useful Contacts

DAC (Disability Arts Cymru)

post@dacymru.com

Jonny Cotsen

jonnycotsen@gmail.com

Rachel Kinchin

BDA (British Deaf Association)

bda@bda.org.uk

Action On Hearing Loss Cymru

National Children Deaf Society (Wales)

MDCS Cymru

Centre for Sight and Sound

info@signsightsound.org.uk

Wales Council For Deaf People

<u>mail@wcdeaf.org.uk</u>

f <u>facebook.com/wcdp1/</u>

Association of Sign Language Interpreters

asli.org.uk

StageText (captioning and live subtitling service)

enquiries@stagetext.org

Hynt

🖵 <u>hynt.co.uk</u>

✓ info@hynt.co.uk

Speech To Text Reporting

speechtotext.co.uk

Cardiff Deaf Club

f @CardiffDeaf

Wales VLOG

f <u>tinyurl.com/y78ocuzc</u>

*only post information in sign language. You can easily get a deaf signer or an interpreter to do this if you cannot sign.

Accessible Theatre & Events Wales

f tinyurl.com/ya4atqww

Action For Deafness

<u> @afd_uk</u>

Cardiff Deaf Centre

Cardiff deaf Creative Hands

Limping Chicken

Deaf Matters

Stage and Sign

<u>@StageandSign</u>

Arts & Disability Forum

y @adf011

Disability Arts online

@disabilityarts

Unlimited

@weareunltd

Shape Arts

@shapearts

Arts Admin

<u> @artsadm</u>

Thank You

With thanks to...

Pembrokeshire), Conwy Deaf Club, Hear to Meet Group (Llandrindod Maggie Hampton, Action on Hearing Loss, Cardiff Deaf Club, Sherman Theatre, Safyan Iqbal, Stuart Taking Flight Theatre Co, Heather Patterson and Rachel Mortimer.

Produced for the Arts Council of Wales by

Jonny Cotsen, Rachel Kinchin and Disability Arts Cymru.

Design by

Rich Chitty at Ctrl+Alt+Design and Oliver Norcott.







Disability Awork of art Arts Cymru

AT THE SAME TIME - THINK JAZZ HANDS ABOVE THE HEAD!